

# myExperience Report

Semester 2, 2018

**Faculty: Faculty of Engineering** 

School: School of Computer Sci & Eng

Course: COMP9242 Advanced Operating Systems

Evaluation period: Oct 8 2018 12:00AM - Nov 1 2018 12:00AM

**Teacher Report: Gernot Heiser** 

## **Response Data for Gernot Heiser**

|    | Overall I was satisfied with the quality of Gernot Heiser's teaching |       |  |  |  |
|----|--|-------|--|--|--|
| St | tatistics  | Value |  |  |  |
| R  | esponse Count  | 22    |  |  |  |

# Comparison of results for "Overall I was satisfied with the quality of this teacher's teaching"

This teacher: Gernot Heiser

| Overall I was satisfied with the quality of Gernot Heiser's teaching |       |            |                    |        |  |  |  |
|--|-------|------------|--------------------|--------|--|--|--|
| Options  | Count | Percentage | Statistics         | Value  |  |  |  |
| Strongly disagree  | 0     | 0.0%       | Mean               | 5.73   |  |  |  |
| Disagree   | 0     | 0.0%       | Median             | 6.00   |  |  |  |
| Moderately disagree  | 0     | 0.0%       | Standard Deviation | 0.46   |  |  |  |
| Moderately agree   | 0     | 0.0%       | % Agreement        | 100.0% |  |  |  |
| Agree  | 6     | 27.3%      |                    |        |  |  |  |
| Strongly agree   | 16    | 72.7%      |                    |        |  |  |  |

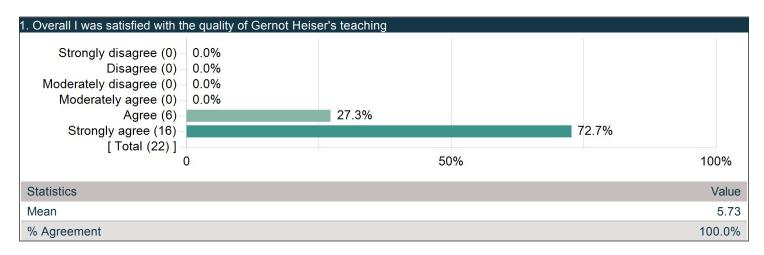
# SCHOOL: School of Computer Sci & Eng

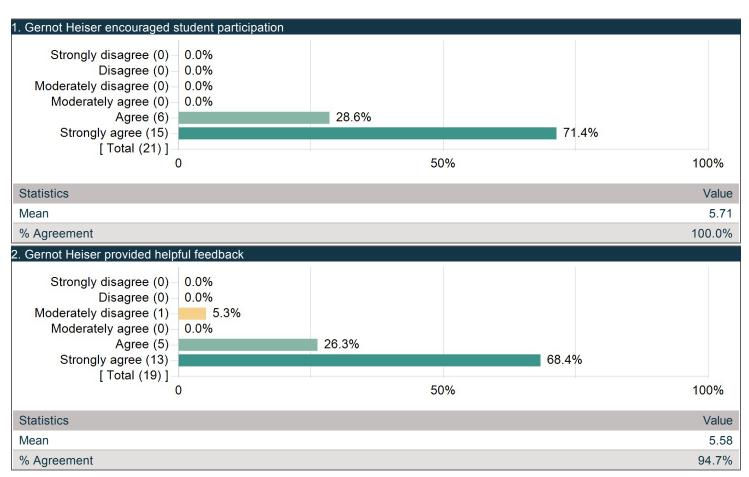
| 1. Overall I was satisfied with the quality of Gernot Heiser's teaching |            |                    |       |  |  |  |  |
|---|------------|--------------------|-------|--|--|--|--|
| Options   | Percentage | Statistics         | Value |  |  |  |  |
| Strongly disagree   | 2.7%       | Mean               | 5.12  |  |  |  |  |
| Disagree  | 2.2%       | Median             | 5.00  |  |  |  |  |
| Moderately disagree   | 4.1%       | Standard Deviation | 1.17  |  |  |  |  |
| Moderately agree  | 10.3%      | % Agreement        | 91.1% |  |  |  |  |
| Agree   | 32.6%      |                    |       |  |  |  |  |
| Strongly agree  | 48.1%      |                    |       |  |  |  |  |

# **FACULTY: Faculty of Engineering**

| 1. Overall I was satisfied with the quality of Gernot Heiser's teaching |            |                             |       |  |  |  |  |
|---|------------|-----------------------------|-------|--|--|--|--|
| Options   | Percentage | Statistics                  | Value |  |  |  |  |
| Strongly disagree   | 2.5%       | Mean                        | 5.15  |  |  |  |  |
| Disagree  | 2.0%       | Median                      | 5.00  |  |  |  |  |
| Moderately disagree   | 3.3%       | Standard Deviation          | 1.12  |  |  |  |  |
| Moderately agree  | 10.1%      | Standard Error (base on SD) | 0.01  |  |  |  |  |
| Agree   | 34.8%      | % Agreement                 | 92.2% |  |  |  |  |
| Strongly agree  | 47.4%      |                             |       |  |  |  |  |

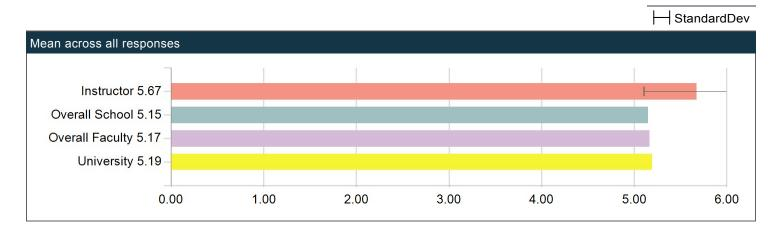
#### Overall I was satisfied with the quality of Gernot Heiser's teaching





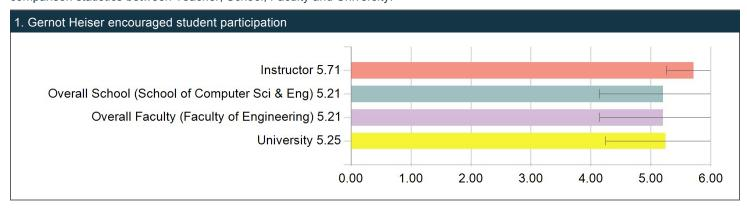
# **Comparison Statistics**

Mean (average student responses between 1 and 6) and StandardDev (Standard deviation of student responses) are used for comparison statistics between Teacher, School, Faculty and University.



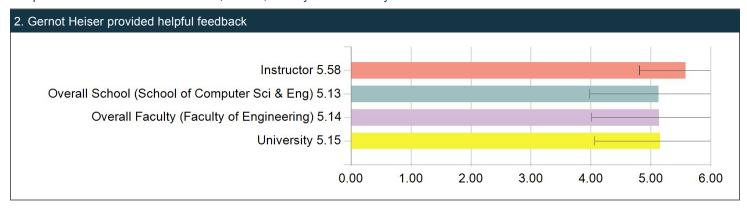
# **Comparison Statistics** (continued)

Mean (average student responses between 1 and 6) and StandardDev (Standard deviation of student responses) are used for comparison statistics between Teacher, School, Faculty and University.



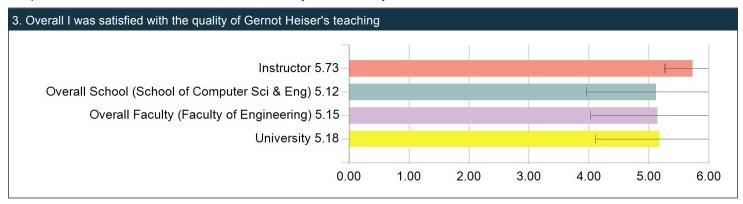
# **Comparison Statistics** (continued)

Mean (average student responses between 1 and 6) and StandardDev (Standard deviation of student responses) are used for comparison statistics between Teacher, School, Faculty and University.



### **Comparison Statistics (continued)**

Mean (average student responses between 1 and 6) and StandardDev (Standard deviation of student responses) are used for comparison statistics between Teacher, School, Faculty and University.



## Raw comment data

## The best features of Gernot Heiser's teaching were

#### Comments

- Lectures generally encourage critical thinking in the context of OS design
- \* by explaining details about research and reasoning processes
- \* by asking students relevant questions during the lecture that are basically mini critical thinking exercises

He is quite animated and clearly likes the subject that he is teaching. He brings a good energy to the classroom.

Being knowledgeable, open a new world about operating system for us.

Pretty good lecturer

friendly, approachable, wise. clear, no–nonsense lectures in a witty style, pushing back the boundaries of what is possible. runs a welcoming research lab, where post–lecture chat ranges through thought–provoking topics every week.

that rare breed: an effective educator and an inspiring researcher, some day, i'd like to be like gernot.

Very knowledgeable in the field

#### Gernot Heiser's teaching could be improved by

#### Comments

– I feel like I was unusually primed for Gernot's style of lecturing compared to most students. I guess the other myExperience surveys could provide insight as to whether this is true or not. However, I would not want his style to change radically, just work out how to improve students' level of engagement with his style.

I felt like sometimes Gernot rushed over concepts too quickly and I had a hard time following.

Sometimes drawing some diagrams might help us to understand the material.

having even more of it!

N/a